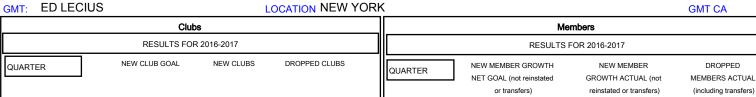


MONTHLY MEMBERSHIP PROGRESS REPORT

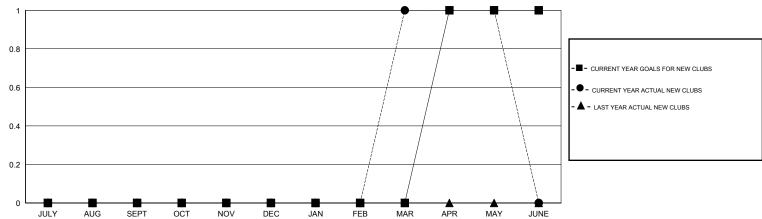
District 20 E1

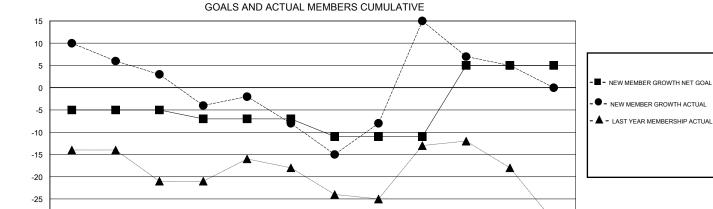
Results as of: 5/31/2017



0 0 0 -5 30 27 JULY/AUG/SEPT JULY/AUG/SEPT 0 0 0 -2 15 26 OCT/NOV/DEC OCT/NOV/DEC 0 0 -4 47 24 JAN/FEB/MAR JAN/FEB/MAR 0 0 1 APR/MAY/JUNE APR/MAY/JUNE 16 6 16

GOALS AND ACTUAL NEW CLUBS CUMULATIVE





JAN

| DROPPED CLUBS: 0 DROPPED MEMBERS | | 26 CLUBS OF 40 ADDED 1 OR MORE NEW MEMBERS | GENDER DISTRI MALE FEMALE | BUTION 1,067 (77.94%) 302 (22.06%) | |
|-----------------------------------|---------|---|---------------------------------|--|-----|
| DECEASED | 22 | CLICK HERE FOR CUMULATIVE | TOTAL FAMILY UNIT MEMBERS | | 225 |
| CLUB CANCELLED OTHER | 0 71 | MEMBERSHIP DATA | FAMILY MEMBERS PAYING HALF DUES | | 113 |
| TOTAL | 93 | | DOLG | | |

FEB

MAR

APR

MAY

JUNE

-30

JULY

AUG

SEPT

OCT

NOV

DEC